Torre	SLR Camera D90 Specifications
Туре	Single lone reflex digital comers
Type Lens mount	Single-lens reflex digital camera  Nikon F mount (with AF coupling and AF contacts)
	Approx. 1.5 x lens focal length (Nikon DX format)
	Approx. 1.3 x lons local longiti (Nikoli DX lottilat)
Effective pixels  Effective pixels	12.3 million
	12.3 [[]][][][]
Image sensor	
Image sensor	23.6 x 15.8 mm CMOS sensor
Total pixels	12.9 million
Dust-reduction system	Image Sensor Cleaning, Image Dust Off reference data (optional Capture NX 2 required)
Storage	
Image size (pixels)	4,288 x 2,848 [Large], 3,216 x 2,136 [Medium], 2,144 x 1,424 [Small]
File format	<ul> <li>NEF (RAW)*</li> <li>JPEG: JPEG-Baseline compliant with fine (approx. 1:4), normal (approx. 1:8), or basic</li> </ul>
	(approx. 1:16) compression  NEF (RAW) + JPEG: Single photograph recorded in both NEF (RAW) and JPEG formats  Can be processed with in-camera NEF (RAW) Processing function, or by using software such as
	ViewNX (supplied) or Capture NX 2 (optional).
Picture Control System	Can be selected from Standard, Neutral, Vivid, Monochrome, Portrait, Landscape; storage
rictare control cyclem	for up to nine custom Picture Controls
Media	SD memory cards, SDHC compliant
File system	DCF (Design Rule for Camera File System) 2.0, DPOF (Digital Print Order Format), Exif 2.21
0,0.0	(Exchangeable Image File Format for Digital Still Cameras), PictBridge
Viewfinder	
Viewfinder	Eva-leval pentancism single-lens reflex viewfinder
Frame coverage	Eye-level pentaprism single-lens reflex viewfinder Approx. 96% horizontal and 96% vertical
Magnification	Approx. 96% nonzontal and 96% vertical Approx. 0.94 x (50mm f/1.4 lens at infinity; -1.0 m <sup>-1</sup> )
Eyepoint	19.5 mm (-1.0 m <sup>-1</sup> )
Diopter adjustment	-2 to +1 m <sup>-1</sup>
Focusing screen	Type B BriteView Clear Matte screen Mark II with focus frame (framing grid can be
rocuomy coroon	displayed)
Reflex mirror	Quick-return type
Depth-of-field preview	When depth-of-field preview button is pressed, lens aperture is stopped down to value
p p	selected by user (A and M modes) or by camera (other modes)
Lens aperture	Instant return, electronically controlled
Lens	
Compatible lenses	Refer to page 14
	Tielei to page 14
Shutter	
Туре	Electronically controlled vertical-travel focal-plane shutter
Speed	1/4,000 to 30 s in steps of 1/3 or 1/2 EV, Bulb
Flash sync speed	X = 1/200 s; synchronizes with shutter at 1/200 s or slower
Release	
Release mode	Single-frame, continuous low speed, continuous high speed, self-timer, delayed remote,
	quick-response
Frame advance rate	Continuous high speed: up to 4.5 fps, continuous low speed: 1-4 fps
Self-timer	Can be selected from 2, 5, 10 and 20 s duration
Exposure	
Metering	TTL exposure metering using 420-pixel RGB sensor
Metering method	. Matrix: 3D color matrix metering II (type G and D lenses); color matrix metering II (other
	CPU lenses)
	• Center-weighted: Weight of 75% given to 6-, 8- or 10-mm circle in center of frame
	<ul> <li>Spot: Meters 3.5-mm circle (about 2.5% of frame) centered on selected focus point</li> </ul>
Range	Matrix or center-weighted metering: 0-20 EV
(ISO 100 equivalent,	Spot metering: 2-20 EV
f/1.4 lens, 20°C/68°F)	
Exposure meter coupling	
Exposure modes	Auto modes (auto, auto [flash off]), Advanced Scene Modes (Portrait, Landscape, Sports,
	Close-up, Night Portrait), programmed auto with flexible program (P), shutter-priority auto
	(S), aperture-priority auto (A), manual (M)
Exposure compensation	±5 EV in increments of 1/3 or 1/2 EV
Exposure bracketing	2 or 3 frames in steps of 1/3, 1/2, 2/3, 1 or 2 EV
Exposure lock	Luminosity locked at detected value with AE-L/AF-L button
ISO sensitivity	ISO 200 to 3200 in steps of 1/3 EV, can also be set to approx. 0.3, 0.7 or 1 EV (ISO 100
(Recommended Exposure Index)	equivalent) below ISO 200, or to approx. 0.3, 0.7 or 1 EV (ISO 6400 equivalent) over ISO
	3200, ISO sensitivity auto control available
Active D-Lighting	Can be selected from Auto, Extra high, High, Normal, Low or off
Active D-Lighting bracketing	2 frames
Focus	
Autofocus	Nikon Multi-CAM 1000 autofocus module with TTL phase detection, 11 focus points (including 1 cross-type sensor) and AF-assist illuminator (range approx. 0.5-3 m/1 ft. 8in.
	-9 ft. 10 in.)
	-1 to +19 EV (ISO 100 equivalent, 20°C/68°F)
Detection range	-1 to +13 LV (130 100 equivalent, 20 G/00 1)
Detection range Lens servo	Autofocus: Single-servo AF (S), continuous-servo AF (C), auto-servo AF (A), predictive
	Autofocus: Single-servo AF (S), continuous-servo AF (C), auto-servo AF (A), predictive
	<ul> <li>Autofocus: Single-servo AF (S), continuous-servo AF (C), auto-servo AF (A), predictive focus tracking automatically activated according to subject status in single- and</li> </ul>
	Autofocus: Single-servo AF (S), continuous-servo AF (C), auto-servo AF (A), predictive focus tracking automatically activated according to subject status in single- and continuous-servo AF  Manual (M): Electronic rangefinder supported  Can be selected from 11 focus points
Focus point AF-area modes	Autofocus: Single-servo AF (S), continuous-servo AF (C), auto-servo AF (A), predictive focus tracking automatically activated according to subject status in single- and continuous-servo AF  Manual (M): Electronic rangefinder supported Can be selected from 11 focus points Single-point AF, dynamic-area AF, auto-area AF, 3D-tracking (11 points) AF
Lens servo  Focus point	Autofocus: Single-servo AF (S), continuous-servo AF (C), auto-servo AF (A), predictive focus tracking automatically activated according to subject status in single- and continuous-servo AF  Manual (M): Electronic rangefinder supported  Can be selected from 11 focus points

ash	
Built-in flash	Auto, Portrait, Close-up, Night Portrait modes: Auto flash with auto pop-up P, S, A, M: Manual pop-up with button release
Guide number	• At ISO 200: Approx. 17/56, 18/59 with manual flash
(m/ft.) at 20°C/68°F	At ISO 100 equivalent: Approx. 12/39, 13/43 with manual flash
Flash control	<ul> <li>TTL: i-TTL balanced fill-flash and standard i-TTL flash for digital SLR using 420-pixel RGB sensor are available with built-in flash, SB-900, SB-800, SB-700, SB-600 or SB-400</li> </ul>
	Auto aperture: Available with SB-900, SB-800 and CPU lenses     Non-TTL auto: Supported flash units include SB-900, SB-800, SB-28, SB-27 or SB-22s
	Range-priority manual: Available with SB-900, SB-800 or SB-700
Flash modes	Front curtain sync, slow sync, rear-curtain sync, red-eye reduction, red-eye reduction with slow sync
Flash compensation	-3 to +1 EV in increments of 1/3 or 1/2 EV
Flash bracketing	2 or 3 frames in steps of 1/3, 1/2, 2/3, 1 or 2 EV
Flash-ready indicator	Lights when built-in flash or \$B-900, \$B-800, \$B-700, \$B-600, \$B-400, \$B-80DX, \$B-80DX, \$B-80DX is fully charged; blinks for 3 s after flash is fired at full output in i-TTL or auto aperture modes
Accessory shoe	Standard ISO 518 hot-shoe contact with safety lock
Nikon Creative	Advanced Wireless Lighting supported with built-in flash, SB-900, SB-800, SB-700 or
Lighting System (CLS)	SU-800 as commander and SB-900, SB-800, SB-700, SB-600 or SB-R200 as remotes; Auto FP High-Speed Sync and modeling illumination supported with all CLS-compatible flash units except SB-400; Flash Color Information Communication and FV lock supported
	with all CLS-compatible flash units
/hite balance	
White balance	Auto (TTL white-balance with main image sensor and 420-pixel RGB sensor); 12 manual modes with fine-tuning; color temperature setting; preset manual white balance
White balance bracketing	2 or 3 frames in steps of 1, 2 or 3
ive View	
AF modes	Face priority AF, wide area AF, normal area AF  Contrast-detect AF anywhere in frame (camera selects focus point automatically when
Focus	Contrast-detect Ar anywhere in frame (camera selects focus point automatically when face priority AF is selected)
Movie	1 000 - 700 (04 ( 040 - 404 (04 ( 000 - 040 (04 (
Image size (pixels) File format	1,280 x 720/24 fps, 640 x 424/24 fps, 320 x 216/24 fps AVI
Compression format	Motion-JPEG, with monaural sound
Monitor	
LCD monitor	$7.5\mathrm{cm}$ (3-in.), approx. 920k-dot (VGA), low-temperature polysilicon TFT LCD with 170° viewing angle, approx. 100% frame coverage, and brightness adjustment
Playback	E II (
Playback function	Full-frame and thumbnail (4, 9 or 72 images or calendar) playback with playback zoom, movie playback, Pictmotion, slide show, histogram display, highlights, auto image rotation, and image comment (up to 36 characters)
nterface	
USB	Hi-Speed USB
Audio video output	Can be selected from NTSC and PAL; simultaneous playback from both the audio video output and on the LCD monitor available
HDMI output Accessory terminal	HDMI connector; camera monitor turns off when HDMI cable is connected  Remote Cord MC-DC2 (Optional)  GPS Unit GP-1 (Optional)
Supported languages	- di 3 onit di -i (optional)
Supported languages	Chinese (Simplified and Traditional), Danish, Dutch, English, Finnish, French, German, Italian, Japanese, Korean, Norwegian, Polish, Portuguese, Russian, Spanish, Swedish
ower source	
Battery	One Rechargeable Li-ion Battery EN-EL3e
Battery pack	Multi-Power Battery Pack MB-D80 (optional) with one or two Rechargeable Li-ion Batter EN-EL3e, or six R6/AA-size alkaline, Ni-MH, lithium or nickel-manganese batteries
AC adapter	(Battery Holder MS-D200 is required when using R6/AA-size batteries.)  AC Adapter EH-5a/EH-5b (optional)
	Ao Adapter Err-Ja/Err-Jo (optional)
ripod socket Tripod socket	1/4 in. (ISO 1222)
limensions/Weight	A 12210277 /F 2412.0;-\
Dimensions (W x H x D) Weight	Approx. 132 x 103 x 77 mm (5.2 x 4.1 x 3.0 in.)  Approx. 620 g/1 lb. 6 oz. without battery, memory card, body cap or monitor cover
perating environment	
Temperature Humidity	0-40°C/32-104°F Less than 85% (no condensation)
ccessories	
Supplied accessories	Rechargeable Li-ion Battery EN-EL3e, Quick Charger MH-18a, Eyepiece Cap DK-5, Rubber Eyecup DK-21, USB Cable UC-E4, Audio Video Cable EG-D2, Camera Strap AN-DC1, LCD Monitor Cover BM-10, Body Cap, Accessory Shoe Cover BS-1, Software Suite CD-ROM

- PictBridge is a trademark.
   HDMI, the HDMI logo and High-Definition Multimedia Interface are trademarks or registered trademarks of HDMI Licensing LLC.
- Products and brand names are trademarks or registered trademarks of their respective companies. • Images in viewfinders, on LCDs and monitors shown in this brochure are simulated.

Specifications and equipment are subject to change without any notice or obligation on the part of the manufacturer. April 2011

© 2011 Nikon Corporation



TO ENSURE CORRECT USAGE, READ MANUALS CAREFULLY BEFORE USING YOUR EQUIPMENT. SOME DOCUMENTATION IS SUPPLIED ON CD-ROM ONLY.



Nikon Hong Kong Ltd. Suite 1001, 10F, Cityplaza One, 1111 King's Road, Taikoo Shing, Hong Kong www.nikon.com.hk
Nikon Singapore Pte Ltd. 80 Anson Road, #10-01/02, Fuji Xerox Towers, 079907, Singapore www.nikon.com.sg
Nikon (Malaysia) Sdn. Bhd. 11th Floor, Block A, Meanara PKNS, No. 17, Jalan Yong Shook Lin, 46950 Petaling Jaya, Selangor Darul Ehsan, Malaysia www.nikon.com.my
Nikon Australia Pty Ltd. Unit F1, Lidcombe Business Park, 3-29 Birnie Avenue, Lidcombe NSW 2141, Australia www.nikon.com.au
Nikon Imaging Korea Co., Ltd. 12F The Korea Chamber of Commerce & Industry Bldg., 45 4ga Namdaemurno, Jung-gu, Seoul, 100-743 Korea www.nikon.co.kr
Nikon India Private Limited Plot no 17, Sector 32, Institutional Area, Gurgaon 122002, Haryana, India www.nikon.co.in
Nikon Canada Inc. 1366 Aerowood Drive, Mississauga, Ontario L4W 1C1, Canada www.nikon.ca
NIKON CORPORATION Shin-Yurakucho Bldg., 12-1, Yurakucho 1-chome, Chiyoda-ku, Tokyo 100-8331, Japan www.nikon.com







At the heart of the 'mage









element clearly: Face priority AF in Live View

• Lens: AF-S DX NIKKOR 18-105mm f/3.5-5.6G ED VR • Exposure: [A] mode, 1/250

second, f/5 • White balance: Cloudy • Sensitivity: ISO 200 • Picture Control: Standard


- Pure, natural color: new Landscape Picture Control
- Lens: AF-S DX NIKKOR 16-85mm f/3.5-5.6G ED VR Exposure: [M] mode, 1.3 second, f/25
- White balance: Cloudy Sensitivity: ISO 200 Picture Control: Landscape

# Challenge your perception of image quality



# The newly developed Nikon DX-format CMOS image sensor with 12.3 effective megapixels and Integrated Dust Reduction System

The D90 incorporates a newly developed DX-format CMOS image sensor with technology directly inherited from the D300, Nikon's DX-format flagship. With its 12.3 effective megapixels and extraordinarily high signal-to-noise



DX-format CMOS image sensor

ratio, the D90 delivers low-noise images with detail and tonal gradation beyond your expectations, while Nikon's Integrated Dust Reduction System works to free image-degrading dust particles from the sensor's optical low-pass filter.

# EXPEED for smooth tones, rich colorsand fine details

Nikon's comprehensive EXPEED technology is engineered to make the most of the sensor's rich, 12.3-megapixel data. The result — color, detail and high-speed processing inspired by the groundbreaking D300. The D90's image-processing engine



EXPEED

produces high-resolution pictures at remarkable speeds, better enabling high-speed continuous shooting. EXPEED also contributes to the outstanding performance of other powerful features, including Live View and the new Face Detection System.

Rich color and low noise at high ISO sensitivity



Picture Control [Monochrome]

# ■ Rich color and low noise from ISO 200 to 3200

The D90 gives you the freedom to shoot in a remarkably wide variety of lighting conditions, including dimly lit scenes, without worrying about image-degrading noise. ISO can be raised as high as Hi 1 (ISO 6400 equivalent) or lowered to Lo 1 (ISO 100 equivalent).

# Customize the visual style of your images:Picture Control

Nikon's Picture Control System allows you to customize the look and mood of your images. Choose from six settings: Standard, Vivid, Neutral, Monochrome and the newly added Portrait and Landscape. Try using the Quick Adjust\* function to easily make further adjustments according to your needs and preferences, then save the settings as Custom Picture Controls.

\*Quick Adjust is not available with Neutral and Monochrome settings.

# 0 = N

# More sophisticated Active D-Lighting for high-contrast lighting situations Details in the shadows and highlighted areas of y

Details in the shadows and highlighted areas of your photos are often lost when strong lighting increases the contrast between the bright and dark areas of your image. Nikon's unique Active D-Lighting technology accurately restores these important details by localizing tone control while you shoot. Choose from four levels, including the new Extra High. Active D-Lighting can be used manually or set to Auto mode. It is also possible to bracket your pictures to get one with Active D-Lighting and one without.

\*Matrix metering is recommended when using Active D-Lighting.



Picture Control [Portrait]

• Lens: AF Nikkor 85mm f/1.4D |F • Exposure: |M| mode, 1/800 second, f/5 • White balance: Cloudy • Sensitivity: ISO 200



Active D-Lighting [High]



Active D-Lighting [off]

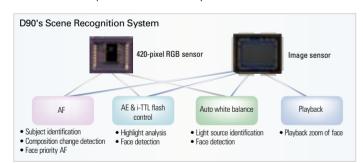
• Lens: AF-S NIKKOR 24-70mm f/2.8G ED • Exposure: [M] mode, 1/320 second, f/2.8 • White balance: Direct sunlight • Sensitivity: ISO 3200

# Treat every scene with astounding accuracy



# Scene Recognition System with the Face Detection System

First introduced on the D3 and D300 flagship cameras, Nikon's breakthrough Scene Recognition System is also featured in the D90. This unique technology utilizes a 420-pixel RGB sensor to analyze immense amounts of scene and color information in order to understand what the camera is about to shoot. Milliseconds before the shutter is released, the camera optimizes the autofocus, auto exposure, i-TTL control and white balance. The D90 also uses Nikon's new Face Detection System to render human faces with a newfound sharpness and accuracy.



# Improved autofocus performance

The D90 demonstrates amazing autofocus accuracy by utilizing color and brightness information from its 420-pixel RGB sensor. When shooting in Auto-area AF mode, the camera quickly focuses on the main subject by detecting foreground, background and subject position. When using 3D-tracking (11 points) mode, the camera uses your subject's color and brightness information to keep it in sharp focus as you change the composition.

# Sophisticated auto exposure

Nikon's 3D Color Matrix Metering II became one of the most highly acclaimed metering systems by delivering consistently well-balanced exposures — even in lighting conditions that confuse other systems. Further extending its exposure capability, Nikon's Scene Recognition System evaluates each scene's highlights, delivering even more light metering precision. Moreover, the D90 detects faces when using face priority AF, giving you ideal exposures of your human subjects.

3D Color Matrix Metering II delivers consistently well-balanced exposures.

# Incredibly accurate auto white balance

Auto white balance combines with Nikon's Scene Recognition System to analyze each scene's light sources, cross-referencing this information with 5,000 actual picture data examples from over 20,000 images in its onboard white balance database. Even under mixed lighting or difficult light sources like mercury vapor lights, the D90 calculates an ideal white balance for remarkably faithful colors.

# Playback zoom

Utilizing information from the new Face Detection System, the D90 detects up to ten human faces during playback. Select one face and the D90 zooms in for faster focus confirmation.

# ■ Versatile, practical 11-point AF system

Thanks to Multi-CAM 1000 autofocus module, the D90's 11-point AF system has fast and precise autofocus coverage across the frame with the most sensitive AF sensor operating from the center. In addition, the D90 has versatile AF-area



modes to handle most shooting situations: Single-point AF is recommended for stationary subjects, dynamic-area AF for moving subjects, auto-area AF for spontaneous shooting and 3D-tracking (11 points) AF for changing composition after focusing on your subject.







Auto white balance for faithful colors

# 3D-tracking (11 points) maintains sharp focus when changing composition.

# Freeze the moment, capture the movement the tools are all here




# Live View with 7.5 cm (3-in.), 920k-dot, high-density color LCD

Striking images often require uncommon perspectives. With the D90's Live View function, you can shoot effectively without looking through the viewfinder. Simply press Live View's dedicated button for instant access and the 7.5 cm (3-in.), approx.



Live View button for

920k-dot LCD with its 170-degree viewing angle supports your Live View shooting. There are three contrast-detect AF modes which let you focus on any point in the frame: Face priority AF automatically detects up to five faces and focuses on the one calculated to be the closest. Wide area AF offers a large AF area suitable for handheld shooting and normal area AF provides focus with pinpoint accuracy when using a tripod.



Wide area AF





Normal area AF

# Quick responses and shooting at 4.5 frames a second

The D90 captures crucial moments thanks to its impressive 0.15-second start-up time, 65-millisecond shutter release time lag (CIPA standard) and ability to shoot at 4.5 frames a second for up to 100 shots\*.

\*Normal-Large image setting, using a Panasonic Pro HIGH SPEED 2 GB SD memory card.

# ■ Innovative D-SLR movie function: D-Movie

A new idea for D-SLRs, the D90 offers a movie function. allowing you to shoot movies in three different motion JPEG formats: 320 x 216 pixels, 640 x 424 pixels and HD720p (1,280 x 720 pixels). Now you can capture life's moving moments with added drama by using many of Nikon's NIKKOR lenses, including the AF DX Fisheve 10.5mm f/2.8G ED and the Micro-NIKKOR lenses. The shallow depth of field can give your movies a more creative and emotional impact. An additional benefit is the D90 image sensor, which is much larger than a typical camcorder for higher image quality and exceptional high ISO performance during low-light shooting.

\*Autofocus is not available when recording movies. Matrix metering is used regardless of the metering method selected.



D-Movie can be played on the camera's LCD monitor, as well as on a computer,

# **■ Large, bright viewfinder features 96% frame coverage**

The D90 has a precise eve-level pentaprism viewfinder with approx. 96% (centered) frame coverage and an easyto-view 19.5mm eyepoint (at -1.0 m<sup>-1</sup>), so photographers can concentrate on capturing the moment. The built-in



16-frame grid display can be activated to align the horizontal and vertical lines in your image or assist in more pleasing compositions.

# ■ Built-in, pop-up flash commands Advanced Wireless Lighting

The D90 is equipped with Nikon's i-TTL flash control, renowned for consistently accurate and balanced flash exposures. The built-in flash has an 18mm lens coverage and works as a wireless commander, controlling up to two independent groups of an unlimited number of remote Speedlights and providing incredible creative lighting control — on location or in the studio.

# Ergonomic superiority in a light, compact body

At a remarkably light 620 g/1 lb. 6 oz., the D90 is designed to meld with a photographer's hands. Its compact body offers a stable grip and an intuitive layout of controls that make operation and creative flow natural and effortless.

# ■ New Advanced Scene Modes

When you're not sure which camera settings are appropriate, simply rely on the Advanced Scene Modes. Just turn the mode dial to the appropriate icon: Portrait, Landscape, Closeup, Sports or Night Portrait. Unlike traditional scene modes, the D90 will automatically optimize the exposure, image processing, Active D-Lighting, and Picture Control to get the most out of your subject matter. What's more, the D90 has exceptional low-noise performance and accurately adjusts the camera settings whether VR (Vibration Reduction) is activated or not, so you can expect beautiful, crisp images, even in many low-light scenes.



Advanced Wireless Lighting

SB-600 controlled by the D90's built-in flash working as a commander.

Lens: AF-S DX NIKKOR 18-105mm f/3.5-5.6G ED VR • Exposure: [A] mode, 1/60 second, f/5.6



Maintain the excitement in-camera and online





# Proven endurance: Resilient shutter units

Reliability is not a luxury it's a necessity. That's why Nikon subjected numerous D90 shutter mechanisms to grueling 100,000-cycle shutter-release tests with the unit fully assembled in the camera.



Shutter unit

# Intelligent power management

Because of the D90's highly efficient energy-saving design, approx. 850 pictures can be taken on a single charge of the Rechargeable Li-ion Battery EN-EL3e. (CIPA standard, with AF-S DX NIKKOR 18-105mm f/3.5-5.6G ED VR, with 50% of pictures taken with flash)

# ■ More playback options

The D90 gives you ample options for viewing and selecting the right shot. Thumbnail display can show up to 72 frames at a time on the LCD, while Calendar playback arranges images in chronological order. You can also check the histograms of a magnified portion of an image. When selecting shots for deleting, hiding, printing and Pictmotion, you can also choose an image by specifying date of capture.



72-frame playback



Histogram of a magnified portion

# Memory card capacity

The following table shows the approximate number of pictures that can be stored on a 2 GB Panasonic Pro HIGH SPEED SD (secure digital) card at different image quality and size settings.

Image quality	Image size	File size*1	Number of available shots*1	Number of consecutive shots available*2
	Large	16.9 MB	89	7
NEF (RAW) + JPEG fine*3	Medium	14.4 MB	104	7
	Small	12.4 MB	118	7
	Large	13.9 MB	106	7
NEF (RAW) + JPEG normal*3	Medium	12.6 MB	116	7
	Small	11.6 MB	124	7
	Large	12.3 MB	118	7
NEF (RAW) + JPEG basic*3	Medium	11.7 MB	123	7
	Small	11.2 MB	128	7
NEF (RAW)	-	10.8 MB	133	9
	Large	6.0 MB	271	25
JPEG fine	Medium	3.4 MB	480	100
	Small	1.6 MB	1000	100
	Large	3.0 MB	539	100
JPEG normal	Medium	1.7 MB	931	100
	Small	0.8 MB	2000	100
	Large	1.5 MB	1000	100
JPEG basic	Medium	0.9 MB	1800	100
	Small	0.4 MB	3800	100

# Approved memory cards

The following SD memory cards have been tested and approved for use in the D90. All cards of the designated make and capacity can be used, regardless of speed.

SanDisk	512 MB, 1 GB, 2 GB, 4 GB, 8 GB, 16 GB, 32 GB
Toshiba	512 MB, 1 GB, 2 GB, 4 GB, 8 GB, 16 GB, 32 GB
Panasonic	512 MB, 1 GB, 2 GB, 4 GB, 6 GB, 8 GB, 12 GB, 16 GB, 24 GB, 32 GB
Lexar Media	512 MB, 1 GB, 2 GB, 4 GB, 8 GB Platinum II: 512 MB, 1 GB, 2 GB, 4 GB, 8 GB, 16 GB, 32 GB Professional: 1 GB, 2 GB, 4 GB, 8 GB

• Before 2 GB cards are used with a card reader or other device, verify that the device supports them. Cards with a capacity of 4 GB or more are SDHC compliant. Before using these cards with a card reader or other device, verify that the device supports SDHC


- \*1 All figures are approximate. File size varies with scene recorded.
- \*2 Maximum number of exposures that can be stored in memory buffer. May vary depending on conditions.
- \*3 Image size applies to JPEG images only. Size of NEF (RAW) images cannot be changed. File size is the total


# Extensive in-camera Retouch Menus

The D90's wide variety of image editing functions makes it possible for you to enhance your pictures without the need for a computer, making creative exploration easier than ever.

## The editing menus

- Straighten (manual control in +/-5 degree)
- Distortion Control (automatic compensation using lens information and manual compensation selectable)
- Fisheye (optical effects similar to a fisheye lens, select from 10 levels)
- D-Lighting
- Red-eye Correction
- Monochrome Filter Effects
- Color Balance Small Picture
- Image Overlay
- NEF (RAW) Processing
- Quick Retouch





# An exciting way to enjoy images: HDMI compatibility



You can enjoy both still images and movies shot with the D90 via HDMI (High-Definition Multimedia Interface) with the global-standard digital A/V signal transfer. HDMI connector (mini size) is employed.

# Original slideshow: Pictmotion

Try Nikon's easy-to-use Pictmotion function to create innovative slideshows combining five choices of both background music and image effects. You can watch the slideshow on your 7.5 cm (3-in.) LCD, a TV screen via video output or an HDTV set via HDMI output.

# Store your images online: Nikon's my Picturetown

Transfer your memories instantly to my Picturetown, Nikon's simple online storage and sharing site for photos and video. Nikon's my Picturetown platform supports the following file formats: NEF (RAW), JPEG, MOV and AVI.

# my **Picture**town

# http://mypicturetown.com



# A world of excellence at your command

# ■ NIKKOR lenses:

# **NIKKOR**

# **Exceptional image integrity on Nikon cameras**

For over 75 years, NIKKOR lenses have delivered unmatched optical performance. From ultra-wide-angle to super telephoto, NIKKOR lenses have been praised the world over for their ability to deliver extraordinary sharpness, contrast, color accuracy and consistency. Many NIKKOR interchangeable lenses include the advantage of Nikon's VR (Vibration Reduction) system, allowing you to shoot up to three or four shutter speeds slower\* than would otherwise be possible. This is just one of a host of innovative technologies that give NIKKOR lenses the level of quality that so many professionals demand.



# AF-S DX NIKKOR 18-105mm f/3.5-5.6G ED VR

This is a versatile 5.8x zoom lens with VR (Vibration Reduction), making it ideal for a wide range of photography — from landscapes to portraits. The aspherical lens element and ED glass are used for superb sharpness. (Angle of view is equivalent to a 27-157.5mm lens in 35mm and FX formats.)



# AF-S DX NIKKOR 16-85mm f/3.5-5.6G ED VR

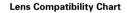
This compact and lightweight lens covers the wide focal range of 16mm, and with VR II (Vibration Reduction), you can shoot at shutter speeds up to four stops slower\* and ED glass elements control color aberration. (Angle of view is equivalent to a 24-127.5mm lens in 35mm and FX formats.)

\*Under Nikon measurement conditions



# AF-S DX Micro NIKKOR 85mm f/3.5G ED VR

This medium telephoto micro lens incorporates VR II (Vibration Reduction), which reduces the effects of camera shake to deliver sharp images even for handheld macro shooting. The blur-corrected image in the viewfinder also makes focusing and composition easy. (Angle of view is equivalent to a 127.5mm lens in 35mm and FX formats.)



	Camera setting	Focus mode			Exposure mo		ode Metering s		ystem
			M (with electronic	М	<sup>450</sup> ,⊕,Ź, <b>⊆</b> ,ঽ,	М		O)	(*)
Le	Lens/accessory		rangefinder)		<b>₩,⊠,</b> P,S,A		3D	Color	•
	Type G or D AF Nikkor <sup>2</sup> , AF-S, AF-I Nikkor	0	0	0	0	0	0	_	O <sup>3</sup>
- 0	PC-E NIKKOR series <sup>4</sup>	-	0	0	0	0	0	_	O <sup>3</sup>
enses	PC Micro 85mm f/2.8D <sup>5</sup>	_	O <sup>4</sup>	0	_	0	0	_	O³
CPU		0'	07	0	0	0	0	_	O <sup>3</sup>
5	Other AF Nikkor (except lenses for F3AF)	ಿ	್ಯ	0	0	0	_	0	O <sup>3</sup>
	AI-P Nikkor	_	ಿ	0	0	0	_	0	O <sup>3</sup>
	AI-, AI modified Nikkor or Nikkor Series E lenses	_	೦	0	_	011	_		_
	Medical-Nikkor 120mm f/4	_	0	0	_	O <sup>11,12</sup>	_		_
Ses	Reflex-Nikkor PC-Nikkor	_	_	0	_	O <sup>11</sup>			
e e	PC-Nikkor	_	O <sup>4</sup>	0	_	011			_
Š	Al-type Teleconverter	_	0	0	_	011	_		
Non	PB-6 Bellows Focusing Attachment <sup>13</sup>	_	೦	0	_	011	-	_	
	Auto extension rings (PK-series 11A, 12, or 13; PN-11)	_	O <sup>9</sup>	0	_	O <sup>11</sup>	-		

# ■ Nikon Creative Lighting System

The D90 works seamlessly with Nikon Speedlights such as the SB-900, SB-700, SB-400 and Wireless Speedlight Commander SU-800. It is also fully compatible with the Nikon Creative Lighting System and the built-in flash works as a commander for offcamera Speedlights to deliver accurate flash lighting via i-TTL flash control and Advanced Wireless Lighting.



# ■ Multi-Power Battery Pack MB-D80

The MB-D80 gives you the choice of using one or two Rechargeable Li-ion Battery EN-EL3e or six R6/AA-size batteries\*1 to extend your battery life up to 1700 shots\*2. An ergonomically placed shutter-release button also allows for more comfortable vertical shooting.

- \*1 Compatible R6/AA-size batteries: alkaline, Ni-MH, lithium and nickel-manganese
- \*2 When using two Rechargeable Li-ion Battery EN-EL3e

# ■ Remote Cord MC-DC2

Ideal for tripod shooting, the MC-DC2 allows you to release the shutter when you want to avoid camera vibration or to shoot from a distance. It can also keep the shutter-release button pressed for long-time exposures (bulb).



# ■ GPS Unit GP-1

With the GPS Unit GP-1 attached to the D90, location information such as latitude, longitude, altitude and time are automatically recorded to each image's EXIF data.



This product shall not be exported without authorization from the appropriate governmental

- 1 IX-Nikkor lenses cannot be used.
- 2 Vibration Reduction (VR) supported with VR lenses
- 3 Spot metering meters selected focus point
- 4 Cannot be used with shifting or tilting.
- 5 The camera's exposure metering and flash control systems may not function as expected when the lens is shifted and/or tilted or an aperture other than the maximum aperture is used. 6 AF-S or AF-I lens required.
- 7 With maximum effective aperture of f/5.6 or faster.
- 8 When AF 80-200mm f/2.8, AF 35-70mm f/2.8, AF 28-85mm f/3.5-4.5 (New), or AF 28-85mm f/3.5-4.5 lenses are zoomed all the way in at the minimum focus distance, the in-focus indicator may be displayed when the image on the matte screen in the viewfinder is not in focus. Focus manually until image in viewfinder is in focus.
- 10 Some lenses cannot be used. 11 Electronic analog exposure display cannot be used.
- 13 Attach in vertical orientation; can be used in horizontal orientation once attached

# ■ Capture NX 2

# Powerful tools for quick and easy photo editing

Nikon's latest non-destructive photo editing software gets the most out of your JPEG, TIFF and RAW (NEF) photographs. Like Nikon's Picture Control feature, Capture NX 2 is designed for photographers. It features the award-winning



patented U Point technology, which enables you to:

- Modify and enhance color and details quickly and precisely with only a few mouse clicks
- Quickly fix blemishes and other distracting elements with the Auto Retouch Brush
- Easily select any area for adjustment without the need for complicated layers or masks
- Enjoy full support for all RAW (NEF) settings





# Capture NX 2 system requirements

Pre-installed versions Microsoft Windows 7 Home Basic/Home Premium/Professional/ Enterprise/Ultimate\* Windows Vista Home Basic/Home Premium/Business/Enterprise/ Ultimate (Service Pack 2)\*, Windows XP Professional/Home (Service Pack 3)\*\*

\*\* Only the 32-bit versions of Windows XP are supported.

Pentium 4 or better

768 MB minimum, 1 GB or more recommended

Hard-disk space 200 MB required for installation

1024×768 pixels or higher (1280×1024 or higher recommended) with 16-bit color or more

# ■ ViewNX

# Browse and organize with ease

This powerful photo browsing and editing software is supplied with your D90. With one click, the browser allows you to work with your RAW (NEF) and JPEG files, which can also be used to adjust exposure compensation and white balance or optimize



images via the Picture Control utility. Labels can be added to help categorize, prioritize and filter your images. You can even create your own Picture Control settings and save the results for sharing with other D-SLRs that support Picture Control.

# ■ Camera Control Pro 2

# Take control of your photography — remotely

With Camera Control Pro 2, you can remotely operate and adjust most of the D90's settings, including full control of Live View, Picture Control, white balance and the 11-point AF

Mac OS X (version 10.4.11, 10.5.8, 10.6.4) 08 Power PC G4/G5: Intel Core series/Xeon series 768 MB minimum, 1 GB or more recommended

Hard-disk space 200 MB required for installation

Monitor resolution 1024×768 pixels or higher (1280×1024 or higher recommended) with 64,000

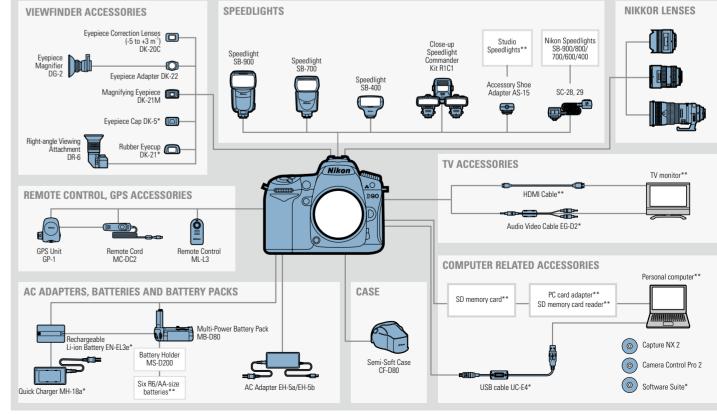
colors or more (16.7 million colors or more recommended)

# Others (Windows/Macintosh)

- . CD-ROM drive required for installation
- Internet connection required to utilize Nikon Message Center 2
- . Environment for recognizing operation-quaranteed memory cards required to import/export Custom

For details on system requirements and compatible functions, see the instruction manual.

# SYSTEM CHART



\*Supplied accessories \*\*Non-Nikon products 15